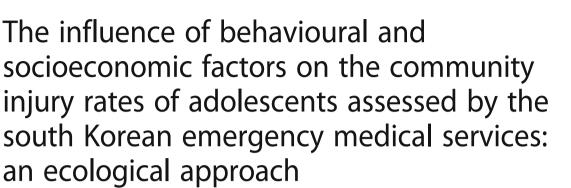
https://doi.org/10.1186/s12889-019-7190-6

(2019) 19:830

Ahn et al. BMC Public Health

Open Access





Ki Ok Ahn¹, Jungeun Kim², Sang Do Shin³, Hyesook Park⁴, Federico E. Vaca⁵ and Ju Ok Park^{6*}

Abstract

Background: Aim of this study is to determine if peer group risk behaviors and neighbourhood socioeconomic status (SES) would ecologically affect injury incidence according to place and gender among adolescents (aged 13–15) in South Korea.

Methods: Three variables from the Korea Youth Risk Behavior Survey (2014) were used to represent peer group risk behaviours; current alcohol consumption (cAlc), the experience of violence or bullying (VicVB), and having undergone education for injury prevention (Edu-IP). The Korea Census Data (2010) was used for neighborhood SES; the degree of urbanization, the proportion of high educational attainment, and the proportion of low residential environment. The nationwide and regional Incidence-Rates of Injury assessed by EMS (IRI-EMS) were calculated according to age and gender based on the number of injuries from EMS record (2014). A linear regression model was used to examine associations.

Results: The nationwide total and inside-school IRI-EMS were 623.8 and 139.3 per 100,000 population, respectively. The range of the regional IRI-EMS showed a maximum of about 4 times the difference from 345 to 1281 per 100,000 population depending on the region. The low residential environment had a significant effect on the increase of total IRI-EMS ($\beta = 7.5$, 95% CI 0.78–14.21). In the case of boys, the IRI-EMS inside-school was increased as the percentage of VicVB was higher ($\beta = 17.0$, 95% CI 1.09–32.91). In the case of girls, the IRI-EMS outside-school was increased in rural compared to urban location ($\beta = 211.3$, 95% CI 19.12–403.57).

Conclusion: The incidence rate of outside-school was higher than that of inside-school, and incidence rate of boys was higher than that of girls. Peer group risk behaviors were significant only in the injury of boys. Among the SES factors, rural area was a significant factor in girls, especially outside-school injury. Moreover, the rate of households not in an apartment was significant in all outside-school injury and outside-school injury of boys.

Our study suggests that among native South Korean adolescents, neighbourhood SES and peer group risk behavior have different effects depending on the injury context such as place of occurrence or gender.

Keywords: Injury, Adolescent, Social ecology, Gender

* Correspondence: juokpark@hallym.ac.kr

⁶Department of Emergency Medicine, Hallym University College of Medicine, Hallym University Dongtan Sacred Heart Hospital, 7, Keunjaebong-gil, Hwaseong-si, Gyeonggi-do 18450, Republic of South Korea Full list of author information is available at the end of the article



© The Author(s). 2019 **Open Access** This article is distributed under the terms of the Creative Commons Attribution 4.0 International License (http://creativecommons.org/licenses/by/4.0/), which permits unrestricted use, distribution, and reproduction in any medium, provided you give appropriate credit to the original author(s) and the source, provide a link to the Creative Commons license, and indicate if changes were made. The Creative Commons Public Domain Dedication waiver (http://creativecommons.org/publicdomain/zero/1.0/) applies to the data made available in this article, unless otherwise stated.

Background

The high incidence of injuries in adolescents is a significant public health concern that requires worldwide attention. [1] The second- and third-leading causes of death worldwide in 2013 among young people aged 10–24 years were road injuries and drowning, respectively. [2] Furthermore, tens of millions of adolescents require hospital care for non-fatal injuries. According to a report on Global School-Based Student Health Surveys in 47 countries, approximately 40% of middle school students aged 13–15 years reported at least one injury in the last year. [3]

Prevention interventions for adolescent injury risk behaviours between 13 and 15 years are necessary as this age group commonly demonstrates risk behaviours associated with poor decision making and lack of experience (e.g., experimenting with alcohol use). [4] Collective peer group behaviour could serve as a major risk or protective factor in the context of adolescent injury. [5] However, many studies of adolescent injuries have handled health behaviour risk factors and injury as an outcome that was measured based on individual experience level. [6– 8] To consider the strong peer influence usually prevalent in adolescents, an ecological design can evaluate the association between risks and the incidence of injury. [9]

In addition to injury risk behaviours, socioeconomic factors have been regarded as a major risk of injury among adolescents. [10-13] Socioeconomic status (SES) has a negative association with injury risk, but the level of the association varies with the type of injury, study population, and indicators of SES applied. [13] There are many studies of adolescents, and the results are inconsistent. [13, 14] The exact causality of social factors in adolescent injury is not fully understood. The current SES of youth is also important, as is the influence of the neighborhood environment (from an SES perspective) that the youth has grown up in. [15]

In previous studies, injury inside- and outside-school had different characteristics. [16] This difference may be due to different factors affecting the injury. Therefore, a contextual consideration of the location of injury in studies of adolescence is essential.

This study used an ecological approach to determine if peer group risk behaviours and neighborhood SES affect injury incidence according to the place where the injury occurred and gender among adolescents in South Korea (Fig. 1).


Methods

Study design and setting

This cross-sectional observational study adopted an ecological approach and was conducted in the Republic of Korea (hereafter 'Korea'). According to the 2005 Korean census, the percentage of the population between the ages of 10 and 19 was 13.9%. [17] Suicide and road traffic accidents were the first- and second-leading causes of adolescent mortality in 2015, respectively.

Ecological effect of risk behaviours of peer group

To evaluate the ecological effect of risk behaviours of the peer group, we used data from the 2014 Korea Youth Risk Behaviour Web-based Survey (KYRBS). KYRBS was established in 2005 and is an ongoing national cross-sectional survey conducted by the Korea Centres for Disease Control and Prevention (KCDC). [18] KYRBS assesses health-risk behaviours among middle- and high-school students. KYRBS conducted a cross-sectional survey using samples that were newly extracted each year. Therefore, the temporal data for 2014 reflects the regional status at the time of the survey. Subjects to be surveyed were sampled using a multi-stage cluster sampling design nationally representing Korean middle- and high-school students aged 12-18 years. In 2014, 72,060 of 3,532,149 students were sampled. Students anonymously completed self-administered webbased questionnaires during one class period. [18] The 2014 questionnaire consisted of 125 items in 15 domains: tobacco use; alcohol use; physical activity; dietary behaviours; obesity and weight control effort; mental health; unintentional injury; oral health; personal hygiene; substance use; sexual behaviour; atopy and asthma; internet addiction;



demographic variables and health equity; violence and perceived health status. [18] The variables that did not appear to be directly related to the occurrence of the injury or that did not show any statistical correlation were excluded. Finally, based on literature evidence [19] and the expert opinion of the investigators, three items were selected that likely have a direct impact on the incidence of injury: 1) current alcohol consumption (cAlc) defined as alcohol intake more than once within the last 30 days (excluding alcohol use related to ancestral rites or sacraments); 2) victims of violence or bullying (VicVB) defined as being treated by a doctor for physical violence within 12 months; and 3) having undergone formal education on injury prevention (Edu-IP) defined as safety education (about danger and preventive behaviour, first aid, and emergency evacuation and rescue) at school more than once within 12 months. The first two variables were risk behaviours, while the third was considered preventive behaviour. KYRBS variables were calculated as proportions after considering the complex survey design, selection probabilities, survey non-responses, and post-stratification using the survey procedures (proc survey data from SAS ver. 9.4 according to KCDC recommendations). Weighting factors were assigned to each KYRBS school related to the inverse probability of selection, enabling the data to represent the national population. This study used only results from students aged 13-15 years.

Ecological effect of neighbourhood socioeconomic status

We used the 2010 Korea Census Data as an ecological index of the SES of each region. The 2010 Population and Housing Census data were collected by Statistics Korea, which is part of the Ministry of Strategy and Finance. [20] In Korea, unearned income attributable to assets such as real estate, while important, is difficult to identify, so SES cannot be evaluated using only the income level in the census. [21] Other studies have also used the residential environment and education attainment, rather than income level alone, as indicators of SES. [22] In this study, socioeconomic factors included 1) the degree of urbanisation according to administrative district standards, 2) the proportion of high educational attainment, and 3) the proportion of households not in an apartment (e.g., households in detached houses, row houses, houses within a commercial building, and others) [22] in each region. The degree of urbanisation was divided into three categories: urban, suburban, and rural. Higher educational attainment was defined as the proportion of the population with at least a high school diploma. The level of the residential environment was evaluated using the proportion of households not in an apartment. Regarding the type of housing, unlike in the United States and other western countries, most luxury houses in Korea are built as high-rise apartments. The households not in an apartment were categorised as the lower residential environment.

The setting of regional units

We set the unit of the region that performed the analysis in this study. The National Statistical Office provides census data for 255 administrative districts in Korea. By contrast, KCDC provides KYRBS data for 46 primary survey units (PSUs) to maintain the anonymity and representativeness of the survey. To integrate the data, the Korea census reconstructed the area according to the KYRBS PSUs. The representative SES value of a PSU was defined as the average of the census values surveyed in the administrative districts belonging to each PSU, and the urbanisation level was defined using the level defined by KCDC for each PSU. After integrating these datasets, the ecological analysis was performed in 43 PSUs.

As described above, each area was subdivided into three according to the degree of urbanisation. The 43 regions included 7 rural, 21 suburban, and 15 urban regions. Urban is coded with the letter 'U' and a number (from U01 to U15), suburban with the letter 'S' and a number (from S01 to S21), and rural with the letter 'R' and a number (from R01 to R07).

Outcomes

The region-specific Incidence Rates of Injury assessed by the Emergency Medical Service (IRI-EMS) were calculated. To calculate the total and gender-specific IRI-EMS, the region-specific number of injuries from the EMS records was used as the numerator and the regionspecific number of registered adolescents aged 13-15 years as the denominator. In Korea, the national EMS database is maintained by EMS providers as part of their field management duties. Each provincial EMS headquarters completes the EMS run sheet, which is entered into an electronic database stored in the National Fire Agency information system. [23] The injury incidence rates were calculated for each region using the addresses of the patients recorded in the EMS database. We also used the physical address documented in the EMS for where the injury occurred. Regardless of the activity during injury and the intent to injury, if the physical address of the place of occurrence was a school, it was classified as an inside-school injury and other addresses were classified as outside-school injury. In the EMS dataset, the body part injured was described as free text by EMT and could not be used for the analysis.

Statistical analysis

The analyses were performed using Stata ver. 15. The national IRI-EMS was calculated and the mean and standard deviation of the IRI-EMS of the 43 PSUs were calculated. The IRI-EMS was calculated as described above by region and sex. The medians and interquartile ranges of the ecological factors of the 43 PSUs were calculated and the range, minimum, and maximum were calculated to identify regional gaps. To analyze the strength and direction of linear associations, we used Pearson's correlation coefficient. Linear regression was used to examine the association between ecological factors and IRI-EMS. The linear regression model associations were visualised using scatterplots. The analysis was performed and stratified by gender. The IRI-EMS of each region was considered a dependent variable in the multiple linear regression. In this study, all independent and dependent variables were ecological, and the unit of analysis was not an individual, but a region (i.e., a population group). In multicounty or multiregional ecological studies, multiple linear regression and Pearson correlation are used to identify significantly correlated factors. [24, 25] We tested multicollinearity by variance inflation factors (VIF) and interaction between variables. For each model, heteroskedasticity was evaluated using the Breusch-Pagan and Cook-Weisberg test (Stata command: estat hettest). A model that cannot assume homoscedasticity was adjusted to a robust standard error by the Huber / White / sandwich estimator. The level of statistical significance was set at P < 0.05.

Results

In 2014, 13,154 injured patients aged 13–15 years were documented to have used the EMS. Of these, 3344 (25.4%) were girls. The nationwide IRI-EMS and IRI-EMS inside-school were 623.8 and 139.3 per 100,000 population, respectively. There was a 4-fold range in the

regional IRI-EMS from 345 (region S11) to 1281 (region R04) per 100,000 population. In boys, the regional IRI-EMS ranged from 408 (region S11) to 1777 (region S03) per 100,000 population and from 60 (region U10) to 658 (region R04) per 100,000 population in girls (Fig. 2). The mean regional IRI-EMS and IRI-EMS inside-school were 750.0 (95% CI 695.9–804.2) and 156.4 (95% CI 147.2–165.6) per 100,000 population, respectively (Table 1). The median cAlc, VicVB, and Edu-IP of the 43 regions were 8.4% (IQR 7.5–9.4%), 3.1% (IQR 2.3–3.8%), and 58.2% (IQR 52.1–61.5%) for the KYRBS respondents, respectively. Edu-IP ranged from 37 to 67% depending on the region (Table 2).

When the association between the IRI-EMS and peer group behaviours was tested using a scatterplot, cAlc showed a positive association with IRI-EMS and Edu-IP showed a negative association (Fig. 3). When the association between the total IRI-EMS and neighborhood SES was tested using a scatterplot, the degree of urbanisation showed a positive association, while the other SES variables were not significantly associated with the total IRI-EMS (Fig. 4). Pearson correlation analyses showed that cALC (r = 0.2716) and urbanization (r = 0.4872) were in moderate correlation to total IRI-EMS positively but high educational attainment (r = -0.568) was in moderate correlation to with total IRI-EMS negatively (Table 3).

Table 4 shows the results of the multiple linear regression between IRI-EMS and ecological risk factors (peer group behaviours and neighborhood SES) by place of injury and gender. The proportion of households not living in an apartment had a significant effect on the

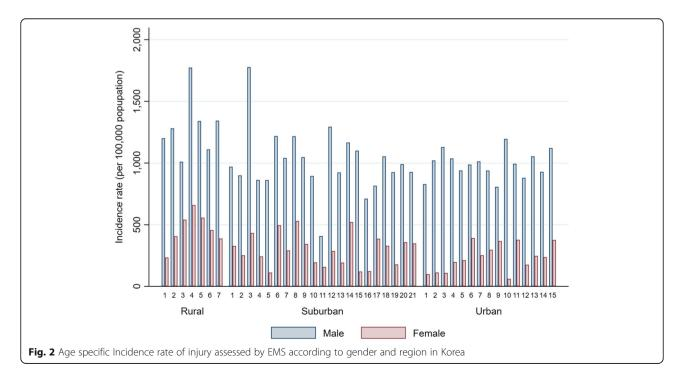


Table 1 Mean gender- and age-specific national IRI-EMS with their 95% confidence intervals by place of injury

		IRI-EMS (per 100,000 at risk	IRI-EMS (per 100,000 at risk population aged 13–15)		
		Mean	95% CI		
Total	All places	750.0	(695.9–804.2)		
	Inside school	156.4	(147.2–165.6)		
	Outside school	593.6	(543.4–643.8)		
Boys	All places	1047.5	(973.8–1121.2)		
	Inside school	240.3	(225.4–255.3)		
	Outside school	807.2	(738.8–875.5)		
Girls	All places	301.9	(257.4–346.3)		
	Inside school	45.0	(38.3–51.8)		
	Outside school	256.8	(216.8–296.9)		

increase in the total IRI-EMS regardless of the place of injury (β = 7.5, 95% confidence interval (CI) 0.78–14.21). The other factors were not significantly correlated with the total IRI-EMS. However, when analysed according to gender, the patterns differed. For boys, the IRI-EMS inside-school was significantly higher as the experience of bullying or violence was higher in the peer group (β = 17.0, 95% CI 1.09–32.91) and a lower residential environment (not in an apartment) significantly increased IRI-EMS outside-school (β = 11.0, 95% CI 1.06–21.02). For girls, the IRI-EMS outside-school was significantly increased in rural areas compared with urban areas (β = 211.3, 95% CI 19.12–403.57).

Discussion

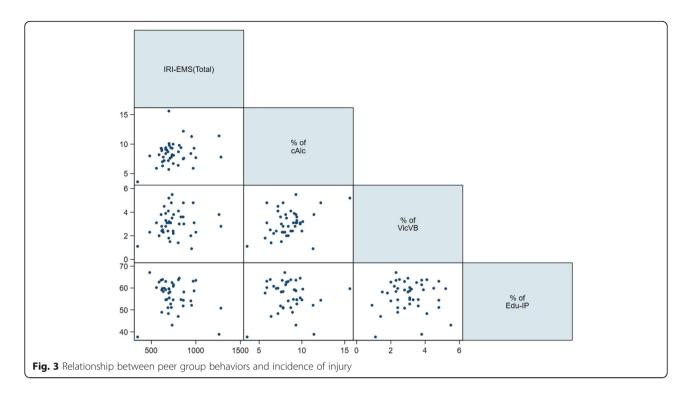
We observed that the socio-ecological effects of peer group risk behaviours and socioeconomic factors for injury among adolescents differed according to the location where the injury occurred and gender. The risk factors for injury differed according to the place of injury inside- and outside-school. For all adolescent injuries, SES significantly influenced the IRI-EMS outside-school. A high proportion of households not in an apartment was independently related to a high adolescent IRI-EMS outside- school. However, SES was not significantly associated with IRI-EMS inside-school. Among boys, the higher the rate of being a victim of violence in peer groups, the higher the IRI-EMS inside-school. For girls, there were no significant peer group behaviour factors for IRI-EMS. For injury inside-school, the influence of peer group behaviour factors was significant and these effects varied with gender. A poor residential neighborhood environment was associated with IRI-EMS outside-school in boys. The effect of the regional urbanisation level on IRI-EMS was significant in girls. IRI-EMS outside-school for girls in rural regions was higher than in urban and suburban regions.

Socioeconomic status is a non-modifiable risk factor, while peer group behaviour is a modifiable risk factor and is important for determining the content of injuryprevention programs. In this study, we observed that violence and bulling independently affected the IRI-EMS and these influences differed depending on the context of the injury. Therefore, behavioural changes to reduce peer group violence and bullying should be effective for inside-school injury prevention, especially in boys.

In other recent studies, the most notable schoolrelated injuries were caused by violence and bullying. In a previous study, more than 50% of the inside-school injuries of middle school students visiting the Emergency Department were due to violence. [16] Bullying and behaviours related to violence are a serious problem and lead to a variety of health problems, including injury.

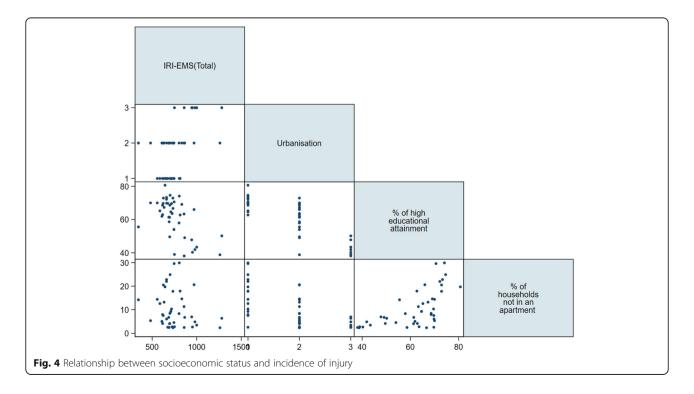
		Median (IQR)	Range (Min, Max)
Peer group behaviours	cAlc (%)	8.4 (7.5,9.4)	12.0 (3.6, 15.6)
	VicVB (%)	3.1 (2.3,3.8)	4.6 (0.9, 5.5)
	Edu-IP (%)	58.2 (52.1,61.5)	29.4 (37.7, 67.1)
Socioeconomic status	High educational attainment (%)	64.6 (54.0,69.8)	42.6 (38.1, 80.7)
	Households not in an apartment (%)	7.6 (4.2,14.6)	27.5 (2.4, 29.9)

SD, standard deviation; IQR, interquartile range; Min, minimum; Max, maximum; cAlc, current alcohol consumption; VicVB, victim of violence or bullying; Edu-IP, experienced education for injury prevention



[26–28] Furthermore, the victims of bullying and violence may be involved in future violence, as either victims or perpetrators. [29, 30] We observed that the rate of VicVB within the peer group was significantly related to inside-school injury in boys, but not with outsideschool injury in boys or any injury in girls. Any strategy used to prevent violence and bullying in adolescents should differ by gender and age because physical violence may be more common in boys than in girls in school. [31]

Another important finding of our study was that girls in rural regions had a higher risk of outside-school



	Peer group behaviours		Socioeconomic status			
	cAlc	VicVB	Edu-IP	Urbanization	High educational attainment	Households not in an apartment
All place	0.2716	0.1433	-0.1786	0.4872	-0.569	- 0.18
Inside-school	-0.019	0.2047	0.0816	- 0.0876	- 0.0282	0.0196
Outside-school	0.2965	0.1171	-0.2077	0.5417	-0.6087	-0.1978

Table 3 Pearson's correlation values by ecological factors and place of injury

cAlc, current alcohol consumption; VicVB, victim of violence or bullying; Edu-IP, experienced education for injury prevention

injury than their counterparts in suburban and urban regions. Other studies have found higher incidence rates of fatal and non-fatal injury among rural children. [32, 33] However, it is not clear why the effects of a rural environment on injury risk differ with gender. US and Canadian studies dealing with the disparity of injury between urban and rural areas show inconsistent results for the effects of gender on injury incidence. [34–36] Further research should examine how the rural environment affects the risk of injury according to gender.

In our study, the variables used to assess neighborhood SES were obtained from the 2010 Korea census, when the cases with injury from the EMS dataset and the KYRBS respondents were elementary school students. We hypothesised that the neighborhood SES during elementary school would affect health behaviour and

Table 4 Multiple linear regression between IRI-EMS and ecological risk factors (peer group behaviours and neighborhood SES) by place of injury

			All places		Inside school		Outside school	
			β (95% CI)	р	β (95% CI)	р	β (95% CI)	р
Total	Peer group behaviours	cAlc	8.4 (-27.52, 44.30)	0.64	-3.8 (-9.73, 2.10)	0.20	12.2 (-19.08, 43.50)	0.43
		VicVB	29.4 (- 14.48, 73.36)	0.18	9.3 (-0.56, 19.24)	0.06	20.1 (-18.77, 58.96)	0.30
		Edu-IP	-4.2 (-16.65, 8.30)	0.50	0.3 (-1.31, 2.00)	0.68	-4.5 (-15.33, 6.28)	0.40
	Neighbourhood	Suburban [*]	8.8 (-80.67, 98.20)	0.84	-33.5 (-77.31, 10.35)	0.13	32.5 (-45.34, 110.33)	0.40
	SES	Rural [*]	165.1 (- 160.51, 490.72)	0.31	-42.7 (- 124.66, 39.35)	0.30	191.7 (–96.21, 479.53)	0.19
		High educational attainment	-6.9 (-18.23, 4.52)	0.23	-1.2 (-3.91, 1.60)	0.40	-6.0 (- 15.63, 3.71)	0.22
		Households not in an apartment	7.1 (-0.74, 14.90)	0.08	-0.4 (-3.19, 2.34)	0.76	7.5 (0.78, 14.21)	0.03
Boys	Peer group	cAlc	21.9 (-32.56, 76.30)	0.42	-5.0 (-14.54, 4.48)	0.29	26.9 (–18.50, 72.30)	0.24
	behaviours	VicVB	40.3 (-13.97, 94.59)	0.14	17.0 (1.09, 32.91)	0.04	23.3 (–23.55, 70.15)	0.32
		Edu-IP	-10.0 (-28.53, 8.50)	0.28	1.0 (-1.64, 3.69)	0.44	-11.0 (-26.82, 4.74)	0.16
	Neighbourhood SES	Suburban [*]	-7.9 (- 129.40, 113.57)	0.90	-33.3 (- 77.08, 10.50)	0.13	25.6 (–82.16, 133.28)	0.63
		Rural [*]	254.9 (– 230.31, 740.15)	0.29	-42.9 (-125.00, 39.12)	0.30	297.5 (– 132.18, 727.22)	0.17
		High educational attainment	-4.8 (-21.86, 12.32)	0.57	-1.2 (-3.92, 1.60)	0.40	-3.6 (- 17.84, 10.61)	0.61
		Households not in an apartment	10.6 (-1.04, 22.27)	0.07	-0.4 (-3.16, 2.36)	0.77	11.0 (1.06, 21.02)	0.03
Girls	Peer group behaviours	cAlc	-1.8 (-27.14, 23.49)	0.89	-1.3 (-5.80, 3.13)	0.55	-0.5 (-22.77, 21.81)	0.97
		VicVB	9.7 (-32.63, 52.07)	0.64	2.0 (-5.44, 9.50)	0.59	7.7 (-29.61, 44.98)	0.68
		Edu-IP	-0.1 (-7.24, 6.95)	0.97	-0.6 (-1.85, 0.65)	0.34	0.4 (-5.80, 6.70)	0.89
	Neighbourhood SES	Suburban [*]	83.6 (-33.10, 200.23)	0.16	-1.3 (-21.89, 19.26)	0.90	84.9 (–17.83, 187.64)	0.10
		Rural [*]	233.5 (15.20, 451.78)	0.04	22.2 (–16.34, 60.65)	0.90	211.3 (19.12, 403.57)	0.03
		High educational attainment	-2.3 (-9.65, 5.03)	0.53	0.2 (-1.07, 1.52)	0.25	-2.5 (-9.00, 3.93)	0.43
		Households not in an apartment	5.3 (-2.08, 12.63)	0.15	0.3 (-1.04, 1.56)	0.69	5.0 (-1.46, 11.49)	0.13

CI, confidence interval; cAlc, current alcohol consumption; VicVB, victim of violence or bullying; Edu-IP, experienced education for injury prevention; SES, socioeconomic status; * referenced to urban areas

injury occurrence at middle school age. Caregivers, such as parents and coaches, who live in lower SES areas are more likely to have less knowledge and insufficient equipment for injury prevention at home or school. [37, 38] Children growing up in lower SES neighborhoods may also be less aware of safety and injury prevention as adolescents. Elo et al. highlight the importance of early local environments and SES conditions on later adult health outcomes. [39] Schmidt et al. supported this in a multi-level analysis based on a model in which early-life SES affected adult SES and health behaviour and reported that the effect of adolescent neighborhood SES on the occurrence of injuries in young adults varied according to gender. [40]

One strength of this study was the use of Korean nationwide population-based EMS data, which enabled the application of an ecological design. Besides national representativeness, another advantage of the EMS data was that the EMS records provided the physical address where the injury occurred. The address of the location where the injury occurred helped to gain a better understanding of the social and environmental factors affecting the occurrence of injury.

We recognize that our study had some limitations. First, IRI-EMS may have a selection bias that involves injuries of relatively high severity. In general, people with low SES and those with more severe injuries tend to use the EMS. [23] The IRI-EMS might be lower than the total incidence of injury. Therefore, our findings cannot be extrapolated to all injured patients. However, severe and significant injuries would be included. Second, the risk behaviours in the KYRBS were self-reported. Therefore, they may have been under- or overestimated due to social desirability bias, even if the KYRBS questionnaire was completed anonymously. Despite these limitations, our results have important implications for the development and application of injury-prevention policies, since this study used data that was representative at a national level. Third, the number of regional analysis units applied in this study was small, and the geographical area of each unit is large, so the neighborhood level variable may be unstable in statiscically. The KYRBS does not provide the detailed addresses of schools in each PSU to guarantee anonymity. Therefore, this study did not consider the spatial autocorrelation that might occur in SES and so linear regression was used rather than geographically weighted regression. Finally, of the three datasets used in this study, the census data were surveyed at a different time point. The Korea Census is conducted every 5 years. The closest point to the 2014 EMS dataset, which measured the outcome in this study, was the 2015 census. However, considering temporal precedence, it was a reasonable decision to apply the SES for 2010, which was measured before the outcomes were measured. We also hypothesised that the neighborhood SES during elementary school would affect health behaviour and injury occurrence at middle school age. Due to data limitations, we were unable to consider the intention and mechanism of injury in this study, so it was difficult to understand these differences fully. However, this difference may be due to the difference in injury mechanism and intention between injuries inside and outside school.

Conclusion

The incidence of outside-school injury was higher than that of inside-school injury, and incidence was higher in boys than in girls. Each SES and peer group behavioural factor showed different effects of gender and location. Peer group violence and bullying were significant only for inside-school injuries in boys. Among the SES factors, rural area was a significant factor in girls, especially for outside-school injuries. Moreover, the proportion of households not living in an apartment was significant for all outside-school injuries and for outside-school injuries in boys, but not in girls.

As is well known, neighbourhood SES and peer group behaviour were shown to influence the community injury rate. However, our findings suggest that neighbourhood SES and peer group risk behaviour have different effects depending on the context of the injury, such as the place of occurrence (e.g., inside-school or not) and gender. These findings highlight the importance of considering the context in which an injury occurs in addition to the individual- and community-level factors that may influence the occurrence of injuries when developing injury-prevention programs for adolescents.

Abbreviations

cAlc: Current alcohol consumption; CI: Confidence interval; Edu-IP: education on injury prevention; IRI-EMS: Incidence Rates of Injury assessed by the Emergency Medical Service; KCDC: Korea Centres for Disease Control and Prevention; KYRBS: Korea Youth Risk Behaviour Web-based Survey; PSU: Primary survey unit; SES: Socioeconomic status; VicVB: Victims of violence or bullying; VIF: Variance inflation factors

Acknowledgements

Not applicable.

Authors' contributions

KA, JP and HP made a conception and design of the study. JK, KA and SS did acquisition of data from three national organization. JK, KA and JP analysed and interpreted the data. KA were major contributors in writing the manuscript and FV and JP substantively revised this manuscript. All authors read and approved the final manuscript.

Funding

Not applicable.

Availability of data and materials

The data that support the findings of this study are available from Korean Centers for Disease Control & Prevention (KCDC), National Fire Agency (NFA) and Statistics Korea, but restrictions apply to the availability of these data, which were used under license for the current study, and so are not publicly available. Data are however available from the authors upon reasonable request and with permission of KCDC, NFA and Statistics Korea.

Ethics approval and consent to participate

This study was approved by the Institutional Review Boards of Seoul National University Hospital, and the need for informed consent was waived (IRB number; H-1509-119-705).

Consent for publication

Not applicable.

Competing interests

Each author certifies that he or she has no commercial associations (e.g., consultancies, stock, ownership, equity interest, patent/licensing arrangements, etc.) that might pose a conflict of interest in connection with the submitted article.

Author details

¹Department of Emergency Medicine, Myoungji Hospital, Hanyang University College of Medicine, 55, Hwasu-ro 14beon-gil, Deogyang-gu, Goyang-si, Gyeonggi-do 10475, Republic of South Korea. ²Laboratory of emergency medical services, Bio-medical research institute, Seoul National University Hospital, 101, Daehak-ro, Jongno-gu, Seoul 03080, Republic of South Korea. ³Department of Emergency Medicine, Seoul National University College of Medicine, 101, Daehak-ro, Jongno-gu, Seoul 03080, Republic of South Korea. ⁴Department of Preventive Medicine, Ewha Womans University School of Medicine, 260, Gonghang-daero, Gangseo-gu, Seoul 07804, Republic of South Korea. ⁵Department of Emergency Medicine, Yale School of Medicine, 464 Congress Avenue, Suite 260, NewHaven, CT 06519, USA. ⁶Department of Emergency Medicine, Hallym University College of Medicine, Hallym University Dongtan Sacred Heart Hospital, 7, Keunjaebong-gil, Hwaseong-si, Gyeonggi-do 18450, Republic of South Korea.

Received: 17 March 2019 Accepted: 17 June 2019 Published online: 26 June 2019

References

- Harvey A, Towner E, Peden M, Soori H, Bartolomeos K. Injury prevention and the attainment of child and adolescent health. Bull World Health Organ. 2009;87:390–4. https://doi.org/10.2471/BLT.08.059808.
- Mokdad AH, Forouzanfar MH, Daoud F, Mokdad AA, El Bcheraoui C, Moradi-Lakeh M, et al. Global burden of diseases, injuries, and risk factors for young people's health during 1990-2013: a systematic analysis for the global burden of disease study 2013. Lancet. 2016;387:2383–401. https://doi.org/10. 1016/S0140-6736(16)00648-6.
- Street EJ, Jacobsen KH. Injury incidence among middle school students aged 13-15 years in 47 low-income and middle-income countries. Inj Prev. 2016;22:432–6. https://doi.org/10.1136/injuryprev-2015-041786.
- Denny VC, Cassese JS, Jacobsen KH. Nonfatal injury incidence and risk factors among middle school students from four Polynesian countries: the Cook Islands, Niue, Samoa, and Tonga. Injury. 2016;47:1135–42. https://doi. org/10.1016/j.injury.2015.12.018.
- Cattelino E, Glowacz F, Born M, Testa S, Bina M, Calandri E. Adolescent risk behaviours and protective factors against peer influence. J Adolesc. 2014;37: 1353–62. https://doi.org/10.1016/j.adolescence.2014.09.013.
- Phillips SP, King N, Michaelson V, Pickett W. Sex, drugs, risk and resilience: analysis of data from the Canadian health behaviour in school-aged children (HBSC) study. Eur J Pub Health. 2018;29:38–43. https://doi.org/10. 1093/eurpub/cky169.
- Russell K, Davison C, King N, Pike I, Pickett W. Understanding clusters of risk factors across different environmental and social contexts for the prediction of injuries among Canadian youth. Injury. 2016;47:1143–50. https://doi.org/ 10.1016/j.injury.2015.11.030.
- Pickett W, Dostaler S, Craig W, Janssen I, Simpson K, Shelley SD, et al. Associations between risk behavior and injury and the protective roles of social environments: an analysis of 7235 Canadian school children. Inj Prev. 2006;12:87–92. https://doi.org/10.1136/ip.2005.011106.
- Simpson K, Janssen I, Craig WM, Pickett W. Multilevel analysis of associations between socioeconomic status and injury among Canadian adolescents. J Epidemiol Community Health. 2005;59:1072–7. https://doi.org/10.1136/jech. 2005.036723.
- Faelker T, Pickett W, Brison RJ. Socioeconomic differences in childhood injury: a population based epidemiologic study in Ontario. Canada Inj Prev. 2000;6:203–8.

- McClure R, Kegler S, Davey T, Clay F. Contextual determinants of childhood injury: a systematic review of studies with multilevel analytic methods. Am J Public Health. 2015;105:e37–43. https://doi.org/10.2105/AJPH.2015.302883.
- 12. Williams JM, Currie CE, Wright P, Elton RA, Beattie TF. Socioeconomic status and adolescent injuries. Soc Sci Med. 1997;44:1881–91.
- Yuma-Guerrero P, Orsi R, Lee P-T, Cubbin C. A systematic review of socioeconomic status measurement in 13 years of U.S. injury research. J Saf Res. 2018;64:55–72. https://doi.org/10.1016/j.jsr.2017.12.017.
- Pickett W, Molcho M, Simpson K, Janssen I, Kuntsche E, Mazur J, et al. Cross national study of injury and social determinants in adolescents. Inj Prev. 2005;11:213–8. https://doi.org/10.1136/ip.2004.007021.
- Pabayo R, Molnar BE, Kawachi I. The role of neighborhood income inequality in adolescent aggression and violence. J Adolesc Health. 2014;55: 571–9. https://doi.org/10.1016/j.jadohealth.2014.04.012.
- Linakis JG, Amanullah S, Mello MJ. Emergency department visits for injury in school-aged children in the United States: a comparison of nonfatal injuries occurring within and outside of the school environment. Acad Emerg Med. 2006;13:567–70. https://doi.org/10.1197/j.aem.2005.11.073.
- Hong CH. Current health issues in Korean adolescents. Korean J Pediatr. 2011;54:395–400. https://doi.org/10.3345/kjp.2011.54.10.395.
- Kim Y, Choi S, Chun C, Park S, Khang Y-H, Oh K. Data resource profile: the Korea youth risk behavior web-based survey (KYRBS). Int J Epidemiol. 2016; 45:1076–1076e. https://doi.org/10.1093/ije/dyw070.
- Yu J-O, Kim M-S. Factors associated with unintentional injuries to Korean adolescents at school: a multilevel study. J Korean Acad Community Health Nurs. 2016;27:337. https://doi.org/10.12799/jkachn.2016.27.4.337.
- KOSIS > Statistical Database. http://kosis.kr/eng/statisticsList/ statisticsListIndex.do?menuld=M_01_01&vwcd=MT_ETITLE&parmTabId=M_ 01_01. Accessed 14 Apr 2018.
- The relationship between social class distribution and mortality. Korean Journal of Health Policy and Administration 2003;13:99–114. doi:https://doi. org/10.4332/KJHPA.2003.13.4.099.
- Cheong K-S, Choi M-H, Cho B-M, Yoon T-H, Kim C-H, Kim Y-M, et al. Suicide rate differences by sex, age, and urbanicity, and related regional factors in Korea. J Prev Med Public Health. 2012;45:70–7. https://doi.org/10.3961/jpmph.2012.45.2.70.
- Park HA, Ahn KO, Park JO, Kim J, Jeong S, Kim M. Epidemiologic characteristics of injured school-age patients transported via emergency medical Services in Korea. J Korean Med Sci. 2018;33:e73. https://doi.org/10.3346/jkms.2018.33.e73.
- Grant WB. A multicountry ecological study of cancer incidence rates in 2008 with respect to various risk-modifying factors. Nutrients. 2013;6:163–89. https://doi.org/10.3390/nu6010163.
- You W, Henneberg M. Prostate Cancer incidence is correlated to Total meat intake– a cross-National Ecologic Analysis of 172 countries. Asian Pac J Cancer Prev. 2018;19:2229–39. https://doi.org/10.22034/APJCP.2018.19.8.2229.
- 26. Pulido Valero R, Martín Seoane G, Lucas Molina B. Risk profiles and peer violence in the context of school and leisure time. Span J Psychol. 2011;14:701–11.
- Ranney ML, Whiteside L, Walton MA, Chermack ST, Zimmerman MA, Cunningham RM. Sex differences in characteristics of adolescents presenting to the emergency department with acute assault-related injury. Acad Emerg Med. 2011;18:1027–35. https://doi.org/10.1111/j.1553-2712.2011.01165.x.
- Walton MA, Cunningham RM, Goldstein AL, Chermack ST, Zimmerman MA, Bingham CR, et al. Rates and correlates of violent behaviors among adolescents treated in an urban emergency department. J Adolesc Health. 2009;45:77–83. https://doi.org/10.1016/j.jadohealth.2008.12.005.
- Bradshaw CP, Waasdorp TE, Goldweber A, Johnson SL. Bullies, gangs, drugs, and school: understanding the overlap and the role of ethnicity and urbanicity. J Youth Adolesc. 2013;42:220–34. https://doi.org/10.1007/s10964-012-9863-7.
- Bradshaw CP, Sawyer AL, O'Brennan LM. A social disorganization perspective on bullying-related attitudes and behaviors: the influence of school context. Am J Community Psychol. 2009;43:204–20. https://doi.org/ 10.1007/s10464-009-9240-1.
- Silva MAI, Pereira B, Mendonça D, Nunes B, de Oliveira WA. The involvement of girls and boys with bullying: an analysis of gender differences. Int J Environ Res Public Health. 2013;10:6820–31. https://doi.org/ 10.3390/ijerph10126820.
- Kim K, Ozegovic D, Voaklander DC. Differences in incidence of injury between rural and urban children in Canada and the USA: a systematic review. Inj Prev. 2012;18:264–71. https://doi.org/10.1136/injuryprev-2011-040306.
- Myers SR, Branas CC, French BC, Nance ML, Kallan MJ, Wiebe DJ, et al. Safety in numbers: are major cities the safest places in the United States? Ann Emerg Med. 2013;62:408–418.e3. https://doi.org/10.1016/j.annemergmed.2013.05.030.

- Kmet L, Macarthur C. Urban-rural differences in motor vehicle crash fatality and hospitalization rates among children and youth. Accid Anal Prev. 2006; 38:122–7. https://doi.org/10.1016/j.aap.2005.07.007.
- Thouez JP, Joly MF, Rannou A, Bussière Y, Bourbeau R. Geographical variations of motor-vehicle injuries in Quebec, 1983-1988. Soc Sci Med. 1991;33:415–21.
- Hwang HC, Stallones L, Keefe TJ. Childhood injury deaths: rural and urban differences, Colorado 1980-8. Inj Prev. 1997;3:35–7.
- Mayes S, Roberts MC, Stough CO. Risk for household safety hazards: socioeconomic and sociodemographic factors. J Saf Res. 2014;51:87–92. https://doi.org/10.1016/j.jsr.2014.09.002.
- Kroshus E, Kerr ZY, Lee JGL. Community-level inequalities in concussion education of youth football coaches. Am J Prev Med. 2017;52:476–82. https://doi.org/10.1016/j.amepre.2016.12.021.
- Elo IT. Social class differentials in health and mortality: patterns and explanations in comparative perspective. Annu Rev Sociol. 2009;35:553–72. https://doi.org/10.1146/annurev-soc-070308-115929.
- Schmidt S, Sparks PJ. Disparities in injury morbidity among young adults in the USA: individual and contextual determinants. J Epidemiol Community Health. 2018;72:458–64. https://doi.org/10.1136/jech-2017-210259.

Publisher's Note

Springer Nature remains neutral with regard to jurisdictional claims in published maps and institutional affiliations.

Ready to submit your research? Choose BMC and benefit from:

- fast, convenient online submission
- · thorough peer review by experienced researchers in your field
- rapid publication on acceptance
- support for research data, including large and complex data types
- gold Open Access which fosters wider collaboration and increased citations
- maximum visibility for your research: over 100M website views per year

At BMC, research is always in progress.

Learn more biomedcentral.com/submissions

